Annual General Meeting, 13 May 2008







Agenda



- 1. 2007/2008 Results
- 2. Five Year Record
- 3. Key Transactions
- 4. Market Outlook and Portfolio Positioning



Valuation summary

	31-Jan-2007	31-Jan-2008	Change (%)	30-Apr-2008
Total Assets*	£702m	£620m	-11.7	£613m
Net Assets Value Per Share	567.5p	492.3p	-13.3	485p
Share Price	513.0p	425p	-17.2	431p
Discount (Debt at Market Value)	5.9%	9.6%	-	9.1%
Discount (Debt at Historic Cost)	9.6%	13.7%	-	11.1%
Yield	3.9%	5.1%	-	5.0%

Source: 2007/2008 Accounts/Consortium list at 30 April 2008.



Borrowings

	31 Jan 2007 (£m)	%	31 Jan 2008 (£m)	%
Total Assets	702.4	100	619.6	100
Borrowings	113.5	16	113.5	18
Shareholders Funds	588.8	84	506.1	82

Average Maturity	15 years
Average Interest Charge	9%

Source: 2007/2008 Accounts.

J11640Merchants Trusts/SG/070508



5 year capital performance

Year to January	2004 (%)	2005 (%)	2006 (%)	2007 (%)	2008 (%)	Total (%)
Change in Total Assets Per Share	+23.7%	+14.0%	+18.4%	+10.6%	-10.6%	+65.1%
Change in N.A.V. Per Share	+30.7%	+16.2%	+21.2%	+12.6%	-13.3%	+79.7%
Change in FTSE 100 Index	+23.1%	+10.5%	+18.7%	+7.7%	-5.2%	+64.9%
Change in FTSE 350 High Yield Index	+26.1%	+15.3%	+17.9%	+6.8%	-12.1%	+60.9%

Source: RCM, as at 31 January 2008.

J11640Merchants Trusts/SG/070508



Total returns 2007/2008

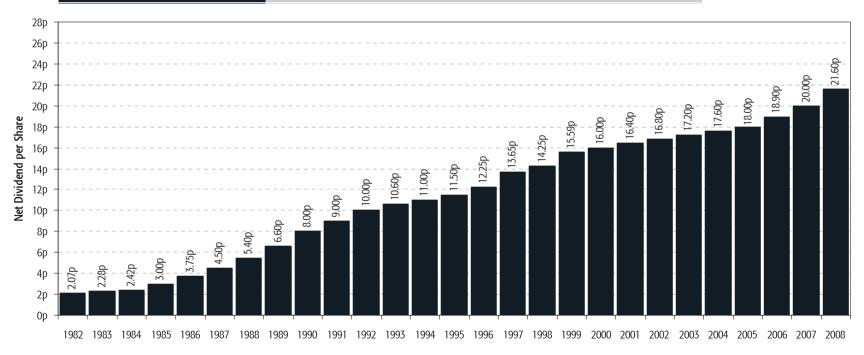
Stocks That Added Value	Weighting
Astrazeneca	-
Reuters	+
Xansa	+
Northern Rock	-
Vodafone	+

Stocks That Detracted Value	Weighting
BG	-
Bradford & Bingley	+
BHP Billiton	-
Xstrata	-
Royal Bank of Scotland	+



Dividend record

Years to January	2007	2008
	20.0p	21.6p (+8.0%)
26 years of uninterrupted dividend g	rowth	
Revenue reserves (31/01/08)	£13.6m*	+11.5%
Pence per share	13.2p*	+12.8% (61% of 2007/8 Dividends)



^{*} Excludes 3rd and final dividends due for 2007/2008 year. Source: RCM.

informed **RCM**

Yield comparisons

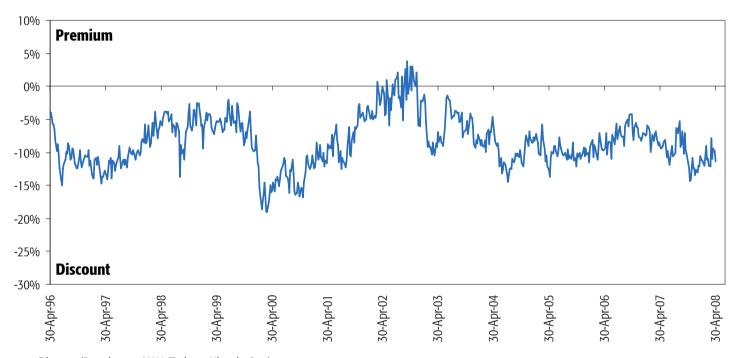
	Yield (%)
Merchants Trust (454p)	4.8 Net
FTSE 100 Index	3.6 Net
Five Year Gilts	4.7 Gross
Cash (Base Rates)	5.0 Gross

Source: RCM, as at 6 May 2008.

J11640Merchants Trusts/SG/070508

informed **RCM**

Share discount to N.A.V.



—— % Discount/Premium to NAV (Debt at Historic Cost)



Key transactions

Largest Net Investments	£m
BAE Systems	14.6
Aviva	12.7
HBOS	12.3
Bradford & Bingley	9.9
Compass	9.1

Largest Net Sales	£m
Lloyds TSB	16.1
Reuters	12.8
Tesco	11.1
Royal Dutch Shell	10.7
Gallaher	10.3

Source: RCM. J11640Merchants Trusts/SG/070508 1

UK market outlook

- Credit crunch broadening out to consumer and corporate sectors
- Interest rates and credit availability will impact consumption
- UK recession not our central view but a possibility
- US recovery will take time. Europe, Asia likely to slow
- UK stock market valuation modest but wide valuation range
- Companies shifting from share buy-backs to raising new equity
- Dividend prospects less certain than for many years
- Volatile market likely to provide investment opportunities



Key themes



- "Mega-Caps" attractive strong balance sheets, low valuations, resilient businesses
- Overweight pharmaceuticals, telecoms, utilities valuation/resilience
- Favour solid growth stocks where valuations reasonable Reed Elsevier, BAe, Compass and Meggitt
- Banks valuations too pessimistic, prefer domestic mortgage banks exposure
- Underweight consumer No pubs, hotels, newspapers or gambling
- Underweight resources yields too low, cyclical risks
- Underweight property no real estate, food retail and pubs

Key positions



Sector weightings (relative to FTSE 100 Index)

	Positive	Active Weight
	General Industrials	+2.6%
Sector	Telecoms	+2.4%
Sec	Utilities	+2.2%
	Aerospace & Defence	+1.8%
	Pharmaceuticals	+1.7%

	Positive	Active Weight
	Mining	-4.4%
Sector	Oil & Gas	-3.5%
Sec	Food & Drug Retail	-3.4%
	Food Producers	-2.3%
	Real Estate	-1.3%

Source: RCM, as at 30 April 2008.

J11640Merchants Trusts/SG/070508

Key positions



Stock weightings (relative to FTSE 100 Index)

	Positive	Active Weight
	GlaxoSmithKline	+3.3%
Company	HBOS	+2.2%
Com	Reed Elsevier	+2.2%
	Aviva	+2.0%
	Rexam	+1.9%

	Negative	Active Weight
	BG	-2.9%
Company	Tesco	-2.4%
Com	Xstrata	-2.0%
	Standard Chartered	-1.8%
	Unilever	-1.6%

Source: RCM, as at 30 April 2008.

J11640Merchants Trusts/SG/070508

Conclusion



- Economic outlook challenging but valuations modest
- Supportive dividend reserve position
- Looking for opportunities to exploit market volatility

Disclaimer



Please remember that past performance is not a guide to future performance. The value of an investment and the income from it can fall as well as rise as a result of market fluctuations and you may not get back the amount originally invested. You should not make any assumptions about the future on the basis of this information.

Except for products investing exclusively in the UK, currency exposure exists in all funds. These funds will suffer a negative impact if sterling rises in value relative to the currencies in which the investments are made.

Disclaimer

The information is for the sole use of the addressee, who it is believed is a professional customer as defined by the Financial Services Authority, Allianz Global Investors staff or consultants and independent financial advisers who have received instructions from RCM (UK) Ltd. Some of the products or product types are not suitable for retail investors. If you are not sure if you are a professional customer as defined by the Financial Services Authority please contact our Compliance Department. Furthermore, the material contained herein is directed only at persons or entities in any jurisdiction or country where such information and the use thereof is not contrary to local law or regulation. Accordingly, it may not be reproduced in any form without the express permission of RCM (UK) Ltd. To the extent that it is passed on, care must be taken to ensure that this is in a form which accurately reflects the information presented here and that it complies with the laws and regulations of any jurisdiction in which it is used.

While RCM (UK) Limited believe that the information is correct at the date of this document, no warranty or representation is given to this effect and no responsibility can be accepted by RCM (UK) Limited to any intermediaries or end users for any action taken on the basis of the information.

Regulatory Status

The information contained herein including any expression of opinion is for information only and is given on the understanding that anyone who acts on it, or changes their opinion thereon, does so entirely at their own risk.

Allianz Global Investors represents products and services of RCM (UK) Ltd. Authorised and regulated by the Financial Services Authority, their registered office 155 Bishopsgate, London, EC2M 3AD, telephone +44 (0)20 7859 9000 and is a wholly owned subsidiary of Allianz SE. This document has been issued in the UK by RCM (UK) Ltd. and complies with UK regulations. Registered in England No 2014586. Member of the Allianz Global Investors Marketing Group.

For our mutual protection, calls are recorded and may be used for quality control and training purposes, however, Allianz Global Investors reserves the right to use such recordings in the event of a dispute.

Web site: www.rcm.co.uk

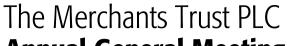
Web site: www.allianzgi.co.uk

RCM informed

Presentation to the Annual General Meeting,

13 May 2008





Annual General Meeting, 13 May 2008

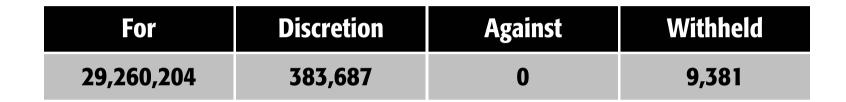
Resolution 1 - to receive and adopt the Annual Financial Report

For	Discretion	Against	Withheld
29,241,282	384,052	0	27,938



Annual General Meeting, 13 May 2008

Resolution 2 - to declare a Final Dividend







Annual General Meeting, 13 May 2008

Resolution 3 - to re-elect Mr P J Scott Plummer as a Director

For	Discretion	Against	Withheld
28,478,297	409,445	360,371	405,159



Annual General Meeting, 13 May 2008

Resolution 4 - to re-elect Mr R A Barfield as a Director

For	Discretion	Against	Withheld
28,625,796	409,445	196,021	422,010



Annual General Meeting, 13 May 2008

Resolution 5 - to elect Mr M J E McKeon as a Director

For	Discretion	Against	Withheld
28,493,235	412,978	250,317	496,742



Annual General Meeting, 13 May 2008

Resolution 6 - to elect Mr H E Staunton as a Director

For	Discretion	Against	Withheld
28,543,668	416,080	238,914	454,610



Annual General Meeting, 13 May 2008

Resolution 7 - to approve the Directors' Remuneration Report

For	Discretion	Against	Withheld
27,783,163	392,649	929,228	548,232



Annual General Meeting, 13 May 2008

Resolution 8 - to re-appoint PricewaterhouseCoopers LLP as Auditors

For	Discretion	Against	Withheld
28,954,827	395,235	141,841	161,369

RCM informed

Annual General Meeting, 13 May 2008

Resolution 9 - to authorise the Directors to determine the remuneration of the Auditors'

For	Discretion	Against	Withheld
29,003,506	390,188	30,243	229,335



Annual General Meeting, 13 May 2008

Resolution 10 - to approve and adopt new Articles of Association

For	Discretion	Against	Withheld
28,448,004	467,117	226,194	511,957

RCM informed

Annual General Meeting, 13 May 2008

Resolution 11 - to authorise the Company to make market purchases of Ordinary Shares

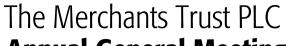
For	Discretion	Against	Withheld
28,650,504	448,186	436,286	118,296



Annual General Meeting, 13 May 2008

Resolution 12 - to authorise the Directors to allot Shares

For	Discretion	Against	Withheld
28,321,205	460,962	600,452	270,653



Annual General Meeting, 13 May 2008

Resolution 13 - to disapply pre-emption rights

For	Discretion	Against	Withheld
27,624,267	600,319	779,275	649,411

RCM informed

Presentation to the Annual General Meeting,

13 May 2008

